# **BIG EASY BUMPERS**

# RESTRICTIONS

These are requirements you must meet to be able to access this ride.

### **HEIGHT:**

Min 1.1m. Guests between 1.1-1.3m must be accompanied by a person aged 16+.

### **NON-AMBULANT SUITABLE:**

Guests do not need to be ambulant to ride.

### STEP-FREE ACCESS:

Enter the ride via the exit.

# MISSING LIMBS/PROSTHETICS:



Prosthetics can be worn on ride.

### CASTS:

Medical Hard Casts, Soft Casts and Moonboots are allowed to ride.

# GUIDANCE

Advice for accessing this ride

### SENSORY

Guidance recommended:





TOUCH

SOUNE







IGHT

SME



# COLOSSUS

# RESTRICTIONS

These are requirements you must meet to be able to access this ride.

#### **HEIGHT:**

Min 1.4m, Max 1.96m

#### NON-AMBULANT SUITABLE:

Guests do not need to be ambulant to ride.

#### STEP-FREE ACCESS:

Enter the ride through Exit (via Colossus Shop).

# MISSING LIMBS/PROSTHETICS:

Prosthetics can be worn on ride.











# **EVACUATION:**

- Guests must be able to make a 180 DEGREE TURN onto the lift with the use of a waist harness.
- At any point during a lift evacuation there will be a handrail to assist guests. For non-ambulant guests, an evacuation chair is present to assist with the descent from the lift.

# CASTS:

Medical Hard Casts, Soft Casts and Moonboots are allowed to ride.

# GUIDANCE

Advice for accessing this ride

### **BODY MEASUREMENTS**

Chest: 51 inches Torso: 51 inches Thigh: 28 inches

### SENSORY

**Guidance recommended:** 













# **DETONATOR**

# RESTRICTIONS

These are requirements you must meet to be able to access this ride.

### **HEIGHT:**

Min 1.3m

#### **NON-AMBULANT SUITABLE:**

Guests do not need to be ambulant to ride.

#### STEP-FREE ACCESS:

Enter the ride through exit.

# MISSING LIMBS/PROSTHETICS:





✓ Prosthetics can be worn on ride.

### CASTS:

Medical Hard Casts, Soft Casts and Moonboots are allowed to ride.

# GUIDANCE

Advice for accessing this ride

## **BODY MEASUREMENTS**

Torso: 51 inches

### SENSORY

**Guidance recommended:** 







OUCH SOUND





# DOBBLE TEA PARTY

# RESTRICTIONS

These are requirements you must meet to be able to access this ride.

### **HEIGHT:**

**Min 1.1m** 

#### **NON-AMBULANT SUITABLE:**

Guests do not need to be ambulant to ride.

### STEP-FREE ACCESS:

Enter the ride via the exit.

# MISSING LIMBS/PROSTHETICS:







Prosthetics can be worn on ride.

#### CASTS:

Medical Hard Casts, Soft Casts and Moonboots are allowed to ride.

# GUIDANCE

Advice for accessing this ride

## SENSORY

**Guidance recommended:** 











**TASTE** 



# **FLYING FISH**

# RESTRICTIONS

These are requirements you must meet to be able to access this ride.

### **HEIGHT:**

Min 0.9m. Guests between 0.9m-1.1m must be accompanied by a person aged 16+.

### **NON-AMBULANT SUITABLE:**

Guests do not need to be ambulant to ride.

### STEP-FREE ACCESS:

Enter via the ramp at the exit.

### MISSING LIMBS/PROSTHETICS:













X Prosthetics cannot be worn on ride. Must have prosthetics for evacuation.

# **EVACUATION:**

In most points in an evacuation there will be a handrail to assist guests.

### CASTS:

Medical Hard Casts, Soft Casts and Moonboots are allowed to ride.

# GUIDANCE

Advice for accessing this ride

## SENSORY

**Guidance recommended:** 













# **GHOST TRAIN**

# RESTRICTIONS

These are requirements you must meet to be able to access this ride.

### **HEIGHT:**

Min 1.3m

### **NON-AMBULANT SUITABLE:**

Guests must be ambulant to ride and confidently walk a minimum of 50 steps.

### STEP-FREE ACCESS:

Enter via the RAP queue line. Wheelchairs are permitted in the building but not on carriages.

# MISSING LIMBS/PROSTHETICS:







Prosthetics can be worn on ride.

# **EVACUATION:**

During an evacuation, guests may be required to walk up and down a short set of stairs, as well as up to 50 steps unaided.

#### CASTS:

Medical Hard Casts, Soft Casts and Moonboots are allowed to ride.

# GUIDANCE

Advice for accessing this ride

# SENSORY

Guidance recommended:









TOUCH

SOUND

SMELL

Low engagement with these senses:



AGE 13+ years



# HIGH STRIKER

# RESTRICTIONS

These are requirements you must meet to be able to access this ride.

### **HEIGHT:**

Min 0.9m. Guests between 0.9m-1.1m must be accompanied by a person aged 16+.

### **NON-AMBULANT SUITABLE:**

Guests do not need to be ambulant to ride.

#### STEP-FREE ACCESS:

Enter via the exit gate.

# MISSING LIMBS/PROSTHETICS:



✓ Prosthetics can be worn on ride.

### CASTS:

Medical Hard Casts, Soft Casts and Moonboots are allowed to ride.

# GUIDANCE

Advice for accessing this ride

### SENSORY

**Guidance recommended:** 





TOUCH

SIGH'







SMFLI



# MR MONKEYS BANANA RIDE

# RESTRICTIONS

These are requirements you must meet to be able to access this ride.

#### **HEIGHT:**

Min 0.9m. Guests between 0.9m-1.2m must be accompanied by a person aged 16+.

### **NON-AMBULANT SUITABLE:**

Guests do not need to be ambulant to ride.

#### STEP-FREE ACCESS:

Enter via the Ride Access Pass entrance.

# MISSING LIMBS/PROSTHETICS:







Prosthetics can be worn on ride.

### CASTS:

Medical Hard Casts, Soft Casts and Moonboots are allowed to ride.

# GUIDANCE

Advice for accessing this ride

### SENSORY

**Guidance recommended:** 













# NEMESIS INFERNO

# RESTRICTIONS

These are requirements you must meet to be able to access this ride.

#### **HEIGHT:**

Min 1.4m

#### NON-AMBULANT SUITABLE:

Guests do not need to be ambulant to ride.

#### STEP-FREE ACCESS:

Enter via the Ride Access Lift.

# MISSING LIMBS/PROSTHETICS:









X Prosthetics cannot be worn on ride.

# **EVACUATION:**

- Non-ambulant guests will be assisted off the ride with the help of an evacuation chair.
- Ambulant guests must be able to lift themselves out of their seat at an angle. Guests may be required to walk down a steep staircase on the lift with the support of a handrail.

### CASTS:

Medical Hard Casts, Soft Casts and Moonboots are not allowed to ride.

# GUIDANCE

Advice for accessing this ride

# SENSORY

**Guidance recommended:** 













# **QUANTUM**

# RESTRICTIONS

These are requirements you must meet to be able to access this ride.

### **HEIGHT:**

Min 1.2m

### **NON-AMBULANT SUITABLE:**

Guests do not need to be ambulant to ride.

# STEP-FREE ACCESS:

Enter via the ride exit.

# MISSING LIMBS/PROSTHETICS:







Prosthetics can be worn on ride.

# **EVACUATION:**

- Non-ambulant guests will be assisted off the ride with the help of an evacuation chair.
- Guests must be able to navigate off the gondola onto the evacuation chair.

### CASTS:

Medical Hard Casts, Soft Casts and Moonboots are allowed to ride.

# GUIDANCE

Advice for accessing this ride

## SENSORY

Guidance recommended:








TOUCH

SOUN

SIGHT







# RUMBA RAPIDS

# RESTRICTIONS

These are requirements you must meet to be able to access this ride.

### **HEIGHT:**

Min 1.1m. Guests between 1.1m-1.3m must be accompanied by a person aged 16+.

### **NON-AMBULANT SUITABLE:**

Guests must be ambulant to ride.

### STEP-FREE ACCESS:

All riders must walk 100m and up/down 34 steps before reaching the turntable, without a wheelchair.

# MISSING LIMBS/PROSTHETICS:

X Prosthetics cannot be worn on ride.

X Not suitable for guests with missing limbs.

### **EVACUATION:**

• Some parts of evacuation includes the use of a ladder. Guests may have to exit the ride by stepping out of the boat into the trough and climbing up a ladder.

# CASTS:

Medical Hard Casts, Soft Casts and Moonboots are allowed to ride.

# GUIDANCE

Advice for accessing this ride

# SENSORY

Guidance recommended:







TOUCH

SOUNI

SIGH1







# RUSH

# RESTRICTIONS

These are requirements you must meet to be able to access this ride.

### **HEIGHT:**

Min 1.3m

#### **NON-AMBULANT SUITABLE:**

Guests do not need to be ambulant to ride.

### STEP-FREE ACCESS:

Enter via ride exit.

# MISSING LIMBS/PROSTHETICS:







Prosthetics can be worn on ride.

### CASTS:

Medical Hard Casts, Soft Casts and Moonboots are allowed to ride.

# GUIDANCE

Advice for accessing this ride

## SENSORY

**Guidance recommended:** 













# SAMURAI

# RESTRICTIONS

These are requirements you must meet to be able to access this ride.

### **HEIGHT:**

Min 1.4m

#### **NON-AMBULANT SUITABLE:**

Guests do not need to be ambulant to ride.

### STEP-FREE ACCESS:

Enter via ride exit.

# MISSING LIMBS/PROSTHETICS:





✓ Prosthetics can be worn on ride.

#### CASTS:

Medical Hard Casts, Soft Casts and Moonboots are allowed to ride.

# GUIDANCE

Advice for accessing this ride

## SENSORY

Guidance recommended:







TOUCH

SOUNI

SIGHT







# SAW - THE RIDE

# RESTRICTIONS

These are requirements you must meet to be able to access this ride.

#### **HEIGHT:**

Min 1.4m

#### NON-AMBULANT SUITABLE:

Guests do not need to be ambulant to ride.

#### STEP-FREE ACCESS:

Enter via Ride Access Lift. Wheelchairs must be left outside the bag room.

# MISSING LIMBS/PROSTHETICS:











X Prosthetics cannot be worn on ride.

### **EVACUATION:**

- Non-ambulant guests will be assisted with the support of a rescue team please be aware this could take an extended period of time.
- Ambulant guests must be able to lift themselves out of their seat onto an elevated walkway and down a 25 metre steep spiral staircase.

# **CASTS**:

Medical Hard Casts, Soft Casts and Moonboots are allowed to ride.

# GUIDANCE

Advice for accessing this ride

## SENSORY

**Guidance recommended:** 









OUCH S

SMELL

SIGHT

Low engagement with these senses:



AGE 13+ years



# STEALTH

# RESTRICTIONS

These are requirements you must meet to be able to access this ride.

#### **HEIGHT:**

Min 1.4m, Max 1.96m

### **NON-AMBULANT SUITABLE:**

Guests do not need to be ambulant to ride.

#### STEP-FREE ACCESS:

Enter via Ride Access Lift.

# MISSING LIMBS/PROSTHETICS:



Prosthetics can be worn on ride.

#### **EVACUATION:**

In most points in an evacuation there will be a handrail to assist.

### CASTS:

Medical Hard Casts, Soft Casts and Moonboots are allowed to ride.

# GUIDANCE

Advice for accessing this ride

### SENSORY

**Guidance recommended:** 













# STORM SURGE

# RESTRICTIONS

These are requirements you must meet to be able to access this ride.

#### **HEIGHT:**

Min 1.1m. Guests between 1.1m-1.2m must be accompanied by a person aged 16+.

### **NON-AMBULANT SUITABLE:**

Guests must be ambulant to ride.

#### STEP-FREE ACCESS:

Enter via ride exit.

# MISSING LIMBS/PROSTHETICS:



X Prosthetics cannot be worn on ride.

# **EVACUATION:**

 Guests are required to climb up and out of the chute and walk down a steep ramp.

#### CASTS:

Medical Hard Casts, Soft Casts and Moonboots are allowed to ride.

# GUIDANCE

Advice for accessing this ride

## SENSORY

**Guidance recommended:** 










rouch s

SOUND SM

ELL S





# THE SWARM

# RESTRICTIONS

These are requirements you must meet to be able to access this ride.

### **HEIGHT:**

Min 1.4m, Max 1.95m

### **NON-AMBULANT SUITABLE:**

Guests do not need to be ambulant to ride.

### STEP-FREE ACCESS:

Enter via exit wheelchair gate.

# MISSING LIMBS/PROSTHETICS:









# X Prosthetics cannot be worn on ride.

Must have prosthetics for evacuation.

### **EVACUATION:**

- Non-ambulant guests will be assisted with the support of a rescue team please be aware this could take an extended period of time.
- If ambulant, the guest will need to lift themselves out of their seat onto an evacuation step with their seat at an angle and will be required to walk down a steep staircase with the support of a handrail.

### CASTS:

Medical Hard Casts, Soft Casts and Moonboots are not allowed to ride.

# GUIDANCE

Advice for accessing this ride

## SENSORY

Guidance recommended:







TOUCH

SOUNI

SIGHT







# TIDAL WAVE

# RESTRICTIONS

These are requirements you must meet to be able to access this ride.

#### **HEIGHT:**

Min 1.2m

#### NON-AMBULANT SUITABLE:

Guests do not need to be ambulant to ride.

#### STEP-FREE ACCESS:

Enter via RAP entrance.

# MISSING LIMBS/PROSTHETICS:







Prosthetics can be worn on ride.

# **EVACUATION:**

- If ambulant guest will need to do a 180 degree turn to get off the boat and onto the lift. They will be required to walk down a staircase with the support of a handrail.
- Non-ambulant guests will be supported with an evacuation chair.

# **CASTS**:

Medical Hard Casts, Soft Casts and Moonboots are allowed to ride.

# GUIDANCE

Advice for accessing this ride

# SENSORY

**Guidance recommended:** 













# THE WALKING DEAD: THE RIDE

# RESTRICTIONS

These are requirements you must meet to be able to access this ride.

### **HEIGHT:**

Min 1.4m

#### NON-AMBULANT SUITABLE:

Guests must be ambulant to ride.

#### STEP-FREE ACCESS:

Enter through RAP queue line.

# MISSING LIMBS/PROSTHETICS:

X Prosthetics cannot be worn on ride.











# Must have prosthetics for evacuation. **EVACUATION:**

• Guests may be required to climb down a ladder or exit the ride down a steep staircase. In most points there will be a handrail to help the guest.

## CASTS:

Medical Hard Casts, Soft Casts and Moonboots are allowed to ride.

# GUIDANCE

Advice for accessing this ride

# SENSORY

Guidance recommended:












SOUND

Low engagement with these senses:



AGE 13+ years



# **VORTEX**

# RESTRICTIONS

These are requirements you must meet to be able to access this ride.

### **HEIGHT:**

Min 1.4m

#### **NON-AMBULANT SUITABLE:**

Guests must be ambulant to ride.

#### STEP-FREE ACCESS:

Enter through ride exit.

# MISSING LIMBS/PROSTHETICS:





Prosthetics can be worn on ride.

#### **EVACUATION:**

Guests may be required to navigate both up and down a ladder.

### CASTS:

Medical Hard Casts, Soft Casts and Moonboots are allowed to ride.

# GUIDANCE

Advice for accessing this ride

## SENSORY

Guidance recommended:








TOUCH

SOUNI

SIGHT







# ZODIAC

# RESTRICTIONS

These are requirements you must meet to be able to access this ride.

### **HEIGHT:**

Min 1.1m. Guests between 1.1m-1.4m must be accompanied by a person aged 16+.

### **NON-AMBULANT SUITABLE:**

Guests do not need to be ambulant to ride.

### STEP-FREE ACCESS:

Enter through ride exit.

# MISSING LIMBS/PROSTHETICS:



### CASTS:

Medical Hard Casts, Soft Casts and Moonboots are allowed to ride.

# GUIDANCE

Advice for accessing this ride

### SENSORY

Guidance recommended:







TOUCH

SOUNI

SIGHT





